

# NZAS Retirement Fund Balanced option

## Fund update for the year ended 30 June 2019

This fund update was first made publicly available on 24 September 2019.

What is the purpose of this update?

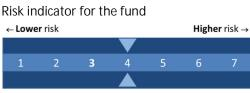
This document tells you how the Balanced option (fund) has performed and what fees were charged. The document will help you to compare the fund with other funds. NZAS Retirement Fund Trustee Limited prepared this update in accordance with the Financial Markets Conduct Act 2013. This information is not audited and may be updated.

#### Description of this fund

The fund has a higher allocation to growth assets (equities, listed and unlisted property, commodities and listed and unlisted infrastructure) than to income assets (fixed interest and cash and cash equivalents). The investment objective of the fund is to achieve average returns of 2.5% per annum above Consumers Price Index increases over rolling eight-year periods.

Total value of the fund	\$76,913,336
Number of investors in the fund	404
The date the fund started	1 July 1995

## What are the risks of investing?



 $\leftarrow \text{Potentially lower returns} \quad \text{Potentially higher returns} \rightarrow$ 

The risk indicator is rated from 1 (low) to 7 (high). The rating reflects how much the value of the fund's assets goes up and down. A higher risk generally means higher potential returns over time, but more ups and downs along the way.

To help you clarify your own attitude to risk, you can seek financial advice or work out your risk profile at <u>sorted.org.nz/tools/investor-kickstarter</u>.

Note that even the lowest category does not mean a risk-free investment, and there are other risks that are not captured by this rating.

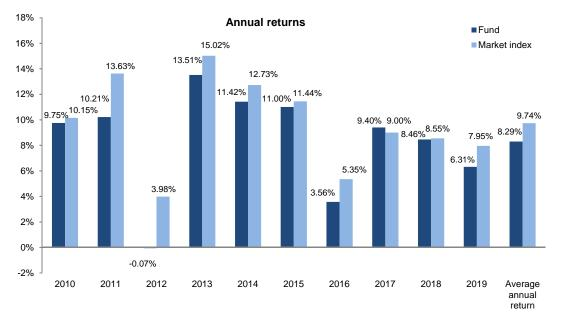
This risk indicator is not a guarantee of a fund's future performance. The risk indicator is based on the returns data for the five-year period to 30 June 2019. While risk indicators are usually relatively stable, they do shift from time to time. The risk indicator will continue to be updated in future fund updates.

See the product disclosure statement (PDS) for more information about the risks associated with investing in this fund.

## How has the fund performed?

	Average over past 5 years	Past year	
Annual return (after deductions for charges and tax)	7.71%	6.31%	
Annual return (after deductions for charges but before tax)	8.86%	7.89%	
Market index annual return (reflects no deduction for charges and tax)	8.46%	7.95%	

The market index on which the market index annual return is based is a composite index. That index comprises the benchmark indices used to measure the fund's performance by asset type, weighted according to the fund's target investment mix. The benchmark indices currently comprising the market index (and links to additional information about them) are available in the document entitled NZAS Retirement Fund – Other Material Information on the offer register at <u>disclose-register.companiesoffice.govt.nz</u>. The market index annual return provides a relative measure of the fund's performance.



This shows the return after fund charges and tax for each of the last 10 years ending 30 June. The last bar shows the average annual return for the last 10 years, up to 30 June 2019.

Important: This does not tell you how the fund will perform in the future.

## What fees are investors charged?

Investors in the fund are charged fund charges. In the year to 30 June 2019 these were:

	% of net asset value
Total fund charges	0.72%
Which are made up of-	
Total management and administration charges	0.72%
Including -	
Manager's basic fee	0.56%
Other management and administration charges	0.16%
Total performance-based fees	0.00%
Other charges	Description of how charge is calculated
Insurance charges	These are charges for members with death, total
	disablement and ill-health insurance. Charges vary
	based on cover level and age. <sup>1</sup>

Small differences in fees and charges can have a big impact on your investment over the long term.

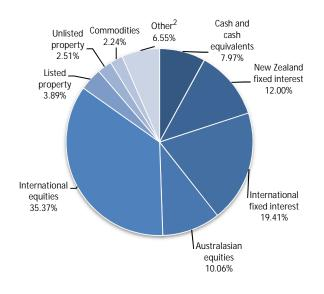
## Example of how this applies to an investor

Mary had \$10,000 in the fund at the start of the year and did not make any further contributions. At the end of the year, Mary received a return after fund charges were deducted of \$789 (that is 7.89% of her initial \$10,000). Mary paid \$0.00 in other charges (aside from insurance charges). This gives Mary a total return after tax of \$631 for the year, less insurance charges.

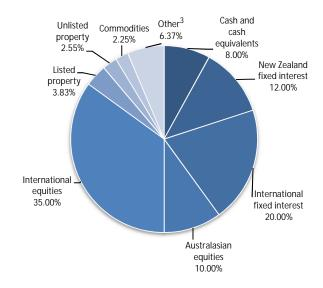
#### What does the fund invest in?

This shows the types of assets that the fund invests in.

#### Actual investment mix



Target investment mix



#### Top 10 investments

	Asset name	% of fund	Туре	Country	Credit rating
1	ANZ Wholesole International Chara	net assets			(if applicable)
1	ANZ Wholesale International Share	05.070/		New Zeelers	
	Fund	35.37%	International equities	New Zealand	
2	Mercer Real Assets Fund	15.32%	Diversified fund	New Zealand	
3	Mercer Global Aggregate Fixed			New Zealand	
	Interest Fund	14.36%	International fixed interest		
4	AMP Capital New Zealand Fixed			New Zealand	
	Interest Fund	12.00%	New Zealand fixed interest		
5	AMP Capital New Zealand Cash Fund	7.38%	Cash and cash equivalents	New Zealand	
6	Nikko Core Equity Fund	5.06%	Australasian equities	New Zealand	
7	AMP Capital Global Short Duration			New Zealand	
	Fund	5.05%	International fixed interest		
8	Harbour Australasian Equity Fund	5.00%	Australasian equities	New Zealand	
9	Scheme Bank Account	0.46%	Cash and cash equivalents	New Zealand	

The total value of the above individual assets is 100% of the net asset value of the fund.

Currency hedging (target levels)

International equities: 50% hedged to the NZ dollar.

Property and other real assets (international components)<sup>4</sup>: 100% hedged to the NZ dollar. International fixed interest: 100% hedged to the NZ dollar.

Australian currency exposure within Australasian equities may be hedged at the underlying managers' discretion.

## Key personnel

Name	Current position	Time in current position	Previous position	Time in previous position
Grant Cuff	Director, NZAS Retirement Fund Trustee Limited	3 years	Trustee, Rio Tinto New Zealand Retirement Fund <sup>5</sup>	11 years and 2 months
Stewart Hamilton <sup>6</sup>	Director, NZAS Retirement Fund Trustee Limited	1 year		
Tim McGuinness	Director, NZAS Retirement Fund Trustee Limited and Licensed Independent Trustee	3 years	Independent Trustee, Rio Tinto New Zealand Retirement Fund	1 year and 4 months
Allan Meikle	Director, NZAS Retirement Fund Trustee Limited	3 years	Trustee, Rio Tinto New Zealand Retirement Fund	21 years and 3 months
Stephanie Pearce	Director, NZAS Retirement Fund Trustee Limited	3 years	Trustee, Rio Tinto New Zealand Retirement Fund	6 months

## Further information

You can also obtain this information, the PDS for the NZAS Retirement Fund and some additional information from the offer register at <u>disclose-register.companiesoffice.govt.nz</u>.

#### Notes

<sup>1</sup>Details of current insurance charges are available in the document entitled NZAS Retirement Fund – Other Material Information.pdf on the offer register at <u>disclose-register.companiesoffice.govt.nz</u>.

<sup>2</sup>Other represents investments in other real assets, which include natural resources and international listed and unlisted infrastructure.

<sup>3</sup>See note 2 above.

<sup>4</sup>Includes international listed property, natural resources and international listed and unlisted infrastructure.

<sup>5</sup>This was the previous name for the NZAS Retirement Fund.

<sup>6</sup>Stewart Hamilton has not been named in a previous fund update for the fund.